Every Day, **A Safe Start** With Winther Kangaroo **Bikes**





Explore Your Every Day With Winther Bikes

A new place to live, the arrival of a cute newborn. Life changes, and so will your transportation needs. Winther Kangaroo Bikes meet your family's needs for secure and comfortable transportation of even the smallest member of your family. Easy maneuvering properties combined with solid craftmanship delivers safe transportation of your family.





WINTHER KANGAROO - A FAMILY'S BEST FRIEND

We strive to make the most optimal cargo bikes that you as a family can trust – every day. Our bikes are long-lasting and offer a sustainable transportation solution based on innovative design – so you can focus on all the other important things in life.

Engineered For Safe Rides **Every Day**



Crafting Bikes For Generations

Since 1932, the Danish company Winther has manufactured bikes. Bikes built on a vision of safe child transport. Bikes that your kids love more than your car. Bikes built on the newest materials and extensive know-how. Bikes that you love to ride. Bikes that you can trust.



6



PASSION FOR THE EXTRAORDINARY BIKE EXPERIENCE

At Winther Bikes, we combine high standards of quality control with our engineering knowledge and know-how of bike production. This is how we provide safe, comfortable and sustainable bikes for every family. All Kangaroo bikes are customised to exactly fit the needs of your family at our premises near Silkeborg, Denmark. Here, we paint the frames by hand when you choose specific colours and test ride each and every one to ensure that what you get is a trustworthy, quality bike.

ANTI-THEFT

Each bike has it's own unique and visible frame number Designed For Safe Rides

My Kind of Car



Safety Features On Winther Kangaroo Bikes

THOUGHT-THROUGH IN EVERY DETAIL

Based on carefully selected components and features tested over time. All Winther Kangaroos are designed with safety in mind.



SAFETY FEATURES - ALL KANGAROO BIKES

HYDRAULIC DISC BRAKES FRONT AND REAR
Strong hydraulic disc brakes are essential
when riding with a precious load.

B HEAD PROTECTION

The strong aluminium bars offer protection above children's heads for added safety. Holding the cabin cover is their secondary purpose.

C ROUNDED & SHOCK-ABSORBING CABIN BASES

Our cabin bases are formed in strong, impact-resistant PE or PSPE material without any sharp edges. Enhances child comfort and safety during the ride.

D STRONG FRONT FRAME

Engineered for extra protection in case of coalition.

E REFLECTORS

We use several reflectors for increased visibility in traffic when dark: on the wheels, frame, cabin base and hood top.

F NECK SUPPORT AND 5-POINT HARNESS

Thought through seat design ensures safely seated children during the ride.

G QUALITY COMPONENTS

We use carefully selected well-known quality components for added safety and durability.


A Bike To Be Trusted



A durable Lifestyle

Choosing a cargo bike may be motivated by many different needs. Practical needs like getting there faster when the traffic is heavy or enjoying saving money on parking, insurance costs and maintenance. It may also be a positive lifestyle choice. Showing the next generation that you can do without a car, making kids enjoy cycling and the freedom it offers, considering your environmental impact.





We make quality bikes that lasts – one of our ways of contributing to a more sustainable way of life.



THE NEXT GENERATION AND OUR IMPACT ON THE ENVIRONMENT

With a Winther Kangaroo you can be certain your bike will last a long time thanks to its durability. In fact, many Winther Kangaroos are resold after years of use. We enjoy seeing these previous generations of Winther Kangaroos on the roads. "Ownership" may merely be looking after your bike until another family can take it over... a good way to limit wasted resources.

Ok, maybe it needs a new hood and general service when you pass it on, but for that we offer a full range of easily available spare parts so you can maintain your bike in the best possible way for many years ahead.

Meet The Winther Kangaroo Family

EACH A UNIQUE CHARACTER

Winther Kangaroo Bikes are optimised to carry your family and all that's precious to you. They all can be customized according to your needs. Choose your preferred colours, seat configuration, gear and motor option and various accessories.

Winther Bike



Kangaroo Luxe

Kangaroo Lite





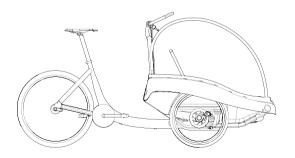
Kangaroo Luxe

Unique advantages make Kangaroo Luxe the ultimate cargo bike. It is designed for optimal transportation of children, considering both their comfort as well as the riders.



CABIN BASE	Impact-resistant polyethylene (PE), UV stabilised	
HOOD	Phthalate-free nylon, shower-proof material	
STEERING SYSTEM	Head tube-based to ensure stable and dynamic steering	
STEERING DAMPER		
FRONT WHEEL SUSPENSION	Independent torsion bar on front wheels	
FRONT WHEELS	20×1.75 with mono-suspended hub, double-base aluminium rims and hydraulic disc brakes as standard	
REAR WHEELS	26×1.75 with a selection of gear and brake options	
NET WEIGHT	38 kg incl hood excl. seats, excl. E-system	
TOTAL MAX WEIGHT	250 kg	
LOAD CAPACITY	Cabin: 100 kg / Rider max: 110 kg	
WHEEL TRACK SPACING		
DIMENSIONS	Length: 210 cm, width: 90 cm, height: 120 cm	
CABIN DIMENSIONS	Length: 95 cm, width: 70 cm, elbow width: 77 cm, height from cabin seat base to hood: 77 cm	





FRAME	\bullet \bullet \circ \circ \bullet \bullet
HOOD	• • • •
DESIGN	Leif Hagerup and Lars Malmborg

ULTIMATE COMFORT

The cabin is spacious with plenty of room for up to two children (135 cm tall). It is easy for little ones to enter themselves due to the low entry point, saving the adult a lot of lifting. The specially designed mesh seat reclines and can be set to face the adult. Convenient when wanting to keep eye contact with your child and comfortable when they take a nap on the way home. Behind the seats, there is plenty of room for luggage and more.

The handlebar can be adjusted into several positions fitting each individual. The cabin hood comes with a sunroof, a convenient pocket at the rear end and side windows that open for extra ventilation.

TECHNICALLY ADVANCED

The lightweight, torsionally rigid aluminium front frame makes it easy to manoeuvre. It offers great road-holding qualities in combination with the built-in torsion suspension. It comes with a steering damper and hydraulic disc brakes for optimal safety.

GEAR & MOTOR OPTIONS

A motor gives you the extra power boost to make your journey more comfortable. We offer you various motor options. Choose between the Shimano STePS center motor or the Bafang rear hub motor, both with different gearing options.

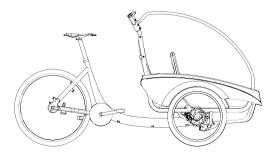
Kangaroo Lite

The user-friendly, to-the-point design delivers everything you need in a cargo bike. Spacious cabin, ergonomic seats, and a low entry point for kids to enter themselves ensure an enjoyable ride.

TECHNICAL SPECIFICATIONS

CABIN BASE		
HOOD		
STEERING SYSTEM		
FRONT WHEELS		
REAR WHEELS		
TOTAL MAX WEIGHT		
LOAD CAPACITY		
WHEEL TRACK SPACING		
DIMENSIONS		
CABIN DIMENSIONS		





SPACIOUS ROOM FOR KIDS

There is plenty of space for children up to 130 cm here. Similar to the Kangaroo Luxe, the entrance point is low, making it is easy for children to enter and exit. The blow-moulded PE plastic seats are designed to ensure a correct ergonomic position where the backrest offers support. The seats come with five-point harnesses. Behind the seats, there is plenty of room for luggage.

The cabin cover has a panoramic window so you can easily keep an eye on the kids while riding. The front of the cabin opens, as well as the rear end. Side windows that partly open provide added ventilation.

DURABLE STRENGTH

The rear frame is made of aluminium while the front frame is made of rigid steel. It comes with hydraulic disc brakes and a steering damper in one position, making the Kangaroo Lite comfortable and stable to ride. The handlebar comes in one fixed position, fitting all riders.

GEAR & MOTOR OPTIONS

A motor gives you the extra power boost to make your journey more comfortable. We offer you various motor options. Choose between the Shimano STePS center motor or the Bafang rear hub motor, both with different gearing options.

Cargoo

Cargoo is our most flexible model. It is both suited for transporting children as well as all other precious items you may want to bring along.

TECHNICAL SPECIFICATIONS

	Aluminium 6061 (rear frame), steel (front frame)		
CABIN BASE	Impact-resistant PSPE material, UV stabilised		
HOOD	Phthalate-free nylon, shower-proof material		
STEERING SYSTEM	Head tube-based to ensure stable and dynamic steering		
STEERING DAMPER	1 setting		
FRONT WHEELS	20×1.75 with mono-suspended hub, double-base aluminium rims and hydraulic disc brakes		
REAR WHEELS	26×1.75 with different gear and brake options		
	39 kg incl. hood excl. seats, excl. E-system		
TOTAL MAX WEIGHT	250 kg		
LOAD CAPACITY	Cabin: 100 kg / Rider max: 110 kg		
WHEEL TRACK SPACING	84.5 cm		
DIMENSIONS	Length: 207 cm, width: 89 cm, height to handlebar: 114 cm, height to hood: 126 cm		
CABIN DIMENSIONS	Length: 86 cm, width: 70 cm, rear height: 45 cm, front height: 32 cm, height from cabin seat base to hood: 74 cm		





FRAME	$\bullet \bullet \bullet \circ \bullet \bullet$	
HOOD	• • •	
DESIGN	Leif Hagerup and Lars Malmborg	

VERSATILE SPACE

The spacious box has plenty of room for both children and goods. Choose among a wide variety of seating options. Do you need a flexible space? Then go for the foldable bench solution. Or is your baby coming along? Then we have an ISO-fix adaptor to make your life easier when switching between transport modes. A single step at the front makes it easy for children to climb onboard themselves. It has a lower front, so it is also easy to lift children or heavy objects into and out of the platform.

The hood is easy to detach during summertime, and if it rains, simply attach it to the six fixing points and go. The hood opens at the front and rear. A flat cover is also an option when carrying goods.

MANOEUVRABILITY ON THREE WHEELS

A Cargoo offers excellent steering properties and is easy to manoeuvre. The steering system is a head tube solution with a steering damper for a comfortable, stable ride. It comes with hydraulic disc brakes and the handlebar comes in one fixed position to fit all.

GEAR & MOTOR OPTIONS

A motor gives you the extra power boost to make your journey more comfortable. We offer you various motor options. Choose between the Shimano STePS center motor or the Bafang rear hub motor, both with different gearing options.

Customised To Fit Your Family

How many children will be onboard? Will you be bringing your baby along? In every Winther Kangaroo, you can customise the seat configuration to suit your needs. All our cabins take up to four children and we offer a variety of seat combinations, including our newest ISO-fix adaptor solution.

ENGINEERED FOR CHILDREN

We put our knowledge from developing products for children into our seat solutions. The seats are e.g., carefully developed with a 100-degree seating angle. The right ergonomic position of children is our focus – important when used every day!

Explore all seat solutions on www.wintherbikes.com



Item no: 39240



Item no: 2x 39240 + 1x 19054



Item no: 39288 + 39290 + 33356



Item no: 2x 39240 + 2x 19054



Item no: 39295



Item no: 2x 39245



Item no: 39285+39330 (Only ISO-Fix console. Baby seat not included)





Item no: 39285



Item no: 39288 + 39245



Item no: 39245 + 39290



Item no: 39285 + 39290 + 33356

Tailwind On Demand

With an E-motor you will increase your reach of distance and minimize the efforts you have to use. Not to mention all the other benefits that an E-motor offers, such as emission-free travel, low maintenance and insurance costs, and no parking fees.



CHOOSING THE RIGHT MOTOR

Choosing the right motor to suit your needs depends on various aspects. The Bafang rear hub motor gives you powerful pedalling assistance and can feel like you are getting a friendly push from behind. When the sensor-based motor kicks in you get a consistent and even help from the motor matching your selected assist level.

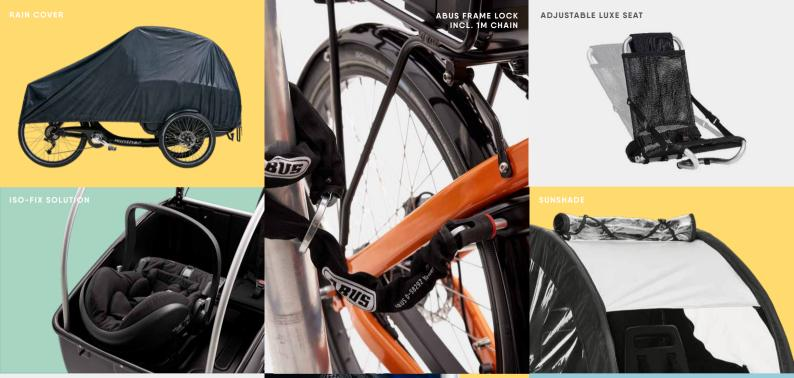
The Shimano STePS centermotor gives the bike the most optimal balance and weight distribution. Like the rear hub motor, it also gives you a powerful pedalling, but the center motor offers you a smoother and more stable ride as you know it from a regular bike. The motor is torque based. The power is transferred directly to the pedals, and the more power you put into the pedals the more assistance you will get from the motor.

Choosing the right motor is about technical specs, but certainly also about personal preferences. Visit your local Winther dealer for guidance and experience the different motor types or visit wintherbikes.com for more comprehensive technical specifications.



Additional Accessories For Every Need

What do you need? Practicality or added comfort? Accessorise your bike! We offer lots of options that cover your needs on a Winther Kangaroo. You can see some here and check out our website at Wintherbikes.com for more.



5-POINT HARNESS





ONE-KEY-SOLUTION SAME KEY FOR LOCK AND BATTERY





Cr.

t

VINTHER BIKES VERSION 22_2.0



KANGAROO LUXE



KANGAROO LITE



CARGOO

FRAME CONSTRUCTION	Aluminium 6061	Aluminium 6061 (rear), steel (front)	Aluminium 6061 (rear), steel (front)
CABIN BASE	Impact-resistant polyethylene (PE), UV stabilised	Impact-resistant PSPE material, UV stabilised	Impact-resistant PSPE material, UV stabilised
HOOD	Phthalate-free nylon, shower-proof material	Phthalate-free nylon, shower-proof material	Phthalate-free nylon, shower-proof material
STEERING SYSTEM	Head tube-based to ensure stable and dynamic steering	Head tube-based to ensure stable and dynamic steering	Head tube-based to ensure stable and dynamic steering
STEERING DAMPER	1 setting	1 setting	1 setting
FRONT WHEEL SUSPENSION	Independent torsion bar on front wheels	-	-
FRONT WHEELS	20×1.75 with mono-suspended hub, double-base aluminium rims and hydraulic disc brakes	20×1.75 with mono-suspended hub, double-base aluminium rims and hydraulic disc brakes	20×1.75 with mono-suspended hub, double-base aluminium rims and hydraulic disc brakes
REAR WHEELS	26×1.75 with a selection of gear and brake options	26×1.75 with a selection of gear and brake options	26×1.75 with a selection of gear and brake options
NET WEIGHT	38 kg incl. hood excl. seats, excl. E-system	38,4 kg incl. hood excl. seats, excl. E-system	43 kg incl. hood excl. seats, excl. E-system
TOTAL MAX WEIGHT	250 Kg	250 Kg	250 Kg
WHEEL TRACK SPACING	86 cm	84.5 cm	84.5 cm
DIMENSIONS	Length: 210 cm, width: 90 cm, height: 120 cm	Length: 207 cm, width: 89 cm, height: 115 cm	Length: 207 cm, width: 89 cm, height: 114 cm (handlebar), 126 cm (hood)
CABIN DIMENSIONS	Length: 95 cm, width: 70 cm, elbow width: 77 cm, height from cabin seat to hood: 77 cm	Length: 86 cm, width: 71.5 cm, height from cabin seat to hood: 74 cm	Length: 86 cm, width: 70 cm, height from cabin seat to hood: 74 cm



Enjoy The Ride



Winther Bikes, Rygesmindevej 2, 8653 Them, Denmark, info@wintherbikes.com, wintherbikes.com, +45 70 25 72 88

